# EARTH DAY 2017

#### District of Columbia Facts

## 2.7 million square feet

The total coverage of green roofs in DC as of May 2016. Source: DC Department of Energy & Environment

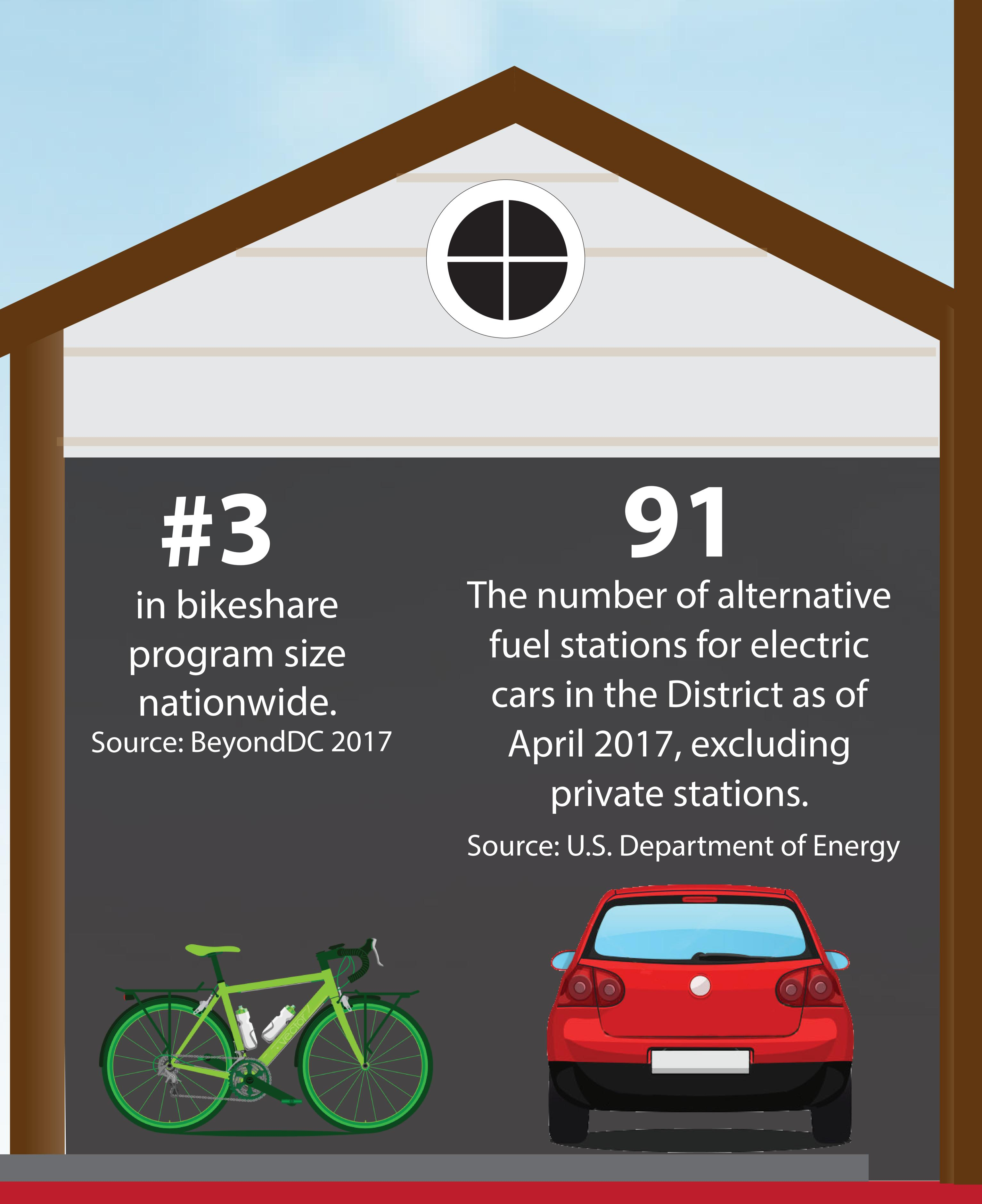
### 300,000 gallons

The amount of wastewater collected and treated everyday by DC Water – enough to fill the RFK Stadium. Source: DC Water


156,456

The number of occupied housing units heated by gas in the District in 2015 (56% of all homes).

Source: 2015 American Community Survey



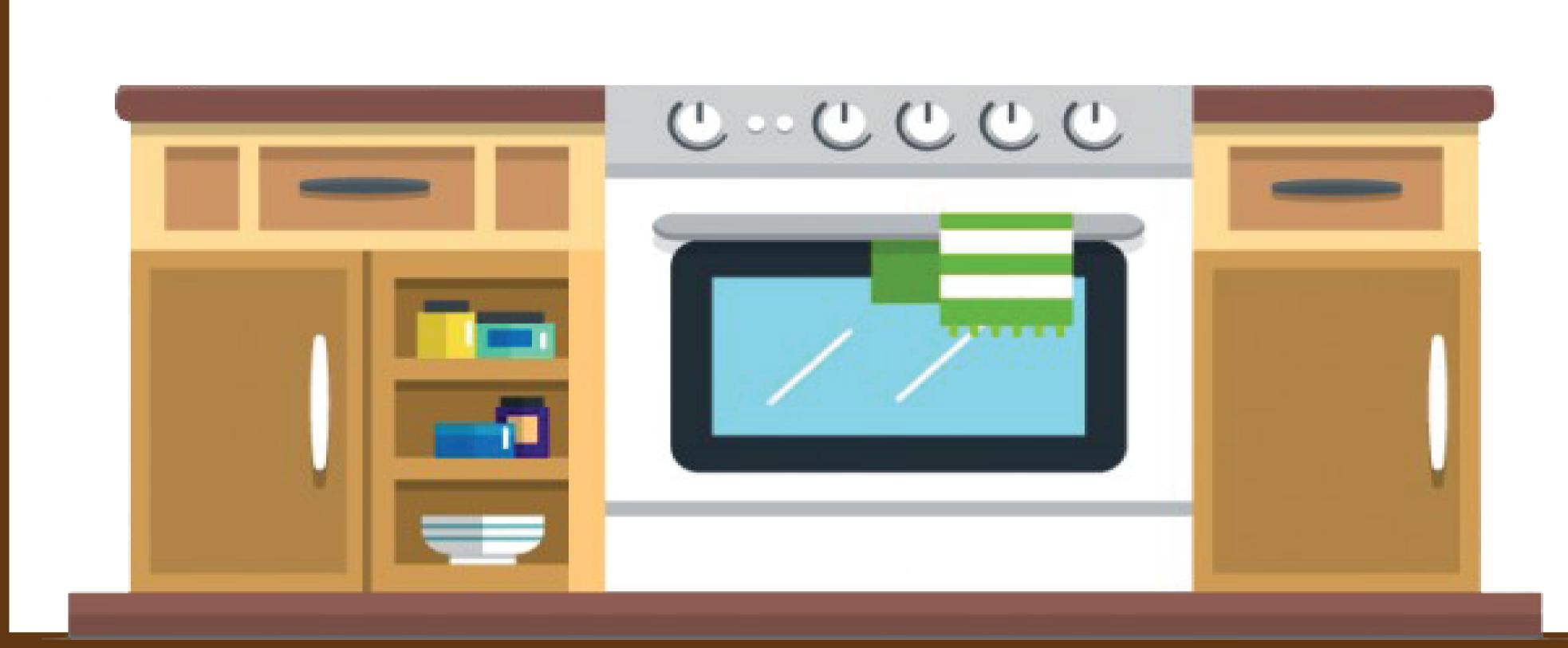
LEED-certified buildings in the District as of April 2017 – 46% LEED Gold and 11% were LEED Platinum – much higher than the national average for Gold and Platinum projects. In addition, there were 2,184 registered LEED projects pending certification in the District. Source: The Green Building Information Gateway





in sustainable water managementamong North American cities in 2016. Source: Sustainable DC

> 0.77acres The largest local farm by DC Greens (on K Street). Source: DC Office of Planning



The number of homes in DC powered by solar.

Source: Solar Energy Industries Association 2016

#### 28.9 minutes

The average commuting time for workers age 16 and older. Source: 2015 American Community Survey

50,000+

The number of students participating in the National School Lunch program in DC.

Source: Office of the State Superintendent of Education

of street trees in the District in 2017.

